NPort S8000 Series

4-port device servers with managed Ethernet switch



Features and Benefits

- 4-port RS-232/422/485 serial device server
- · Serial QoS for configuring serial data transmission priority
- 2 kV isolation protection for each serial port (S8455I only)
- Adjustable pull high/low resistor for RS-485 ports (S8455I only)
- Built-in managed Ethernet switch
- S8455I fiber models: 2 fiber Ethernet ports and 3 Ethernet ports
- S8455I all-copper models: 5 Ethernet ports
- S8458 models: 4 fiber Ethernet ports and 4 Ethernet ports
- Ethernet redundancy with Turbo Ring and Turbo Chain (recovery time < 20 ms) or RSTP/STP (IEEE 802.1w/D) supported
- QoS, IGMP-snooping/GMRP, VLAN, LACP, SNMPv1/v2c/v3, RMON supported
- · Surge protection for serial, Ethernet, and power

Certifications



Introduction

The NPort S8000 Series combines an industrial device server with a full-function managed Ethernet switch with 4 RS-232/422/485 serial ports, allowing you to easily install, manage, and maintain the product. Combining a device server and switch in one product allows you to save space in your cabinet, reduce overall power consumption, and reduce costs, since you will not need to purchase a switch and serial device server separately.

Supports the Full Range of NPort 5000 Series Device Server Functions

The NPort S8000 Series supports the complete array of NPort 5000 device server functions. You can network your existing serial devices by connecting up to 4 serial devices through Ethernet ports, with only basic configuration required. In addition, data transmission between the serial and Ethernet interfaces is bidirectional.

Full-Function Managed Ethernet Switch

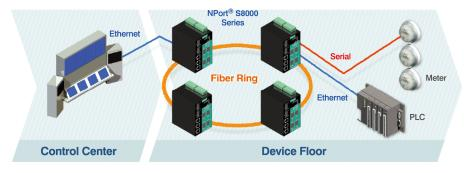
The NPort S8000 Series has a built-in full-function managed Ethernet switch that supports QoS, IGMP-snooping/GMRP, VLAN, Port Trunking, SNMPv1/v2c/v3, and IEEE 802.1X, allowing you to handle virtually any kind of application. Ethernet redundancy, which is used to increase the reliability and availability of your industrial Ethernet network, is provided by Moxa's Turbo Ring and Turbo Chain technology (recovery time < 20 ms) or RSTP/STP (IEEE 802.1w/D).

Ring Redundancy at the Device Level

Device-level communication networks for industrial automation are very critical since they are used to control and monitor device processes. The reliability of these communications depends on ring redundancy at the device level, which is designed to provide fast network fault detection and reconfiguration in order to support the most demanding control applications. The NPort S8000 Series integrates a full function NPort device server with an industrial switch to carry serial and Ethernet devices at the same time.

In addition, the NPort S8000 Series can also achieve ring redundancy with standard STP/RSTP and Moxa's proprietary Turbo Ring or Turbo Chain 2 redundancy protocols. This all-in-one design can be used to optimize and simplify your device network and enhance reliability.






Rugged Design with Complete Protection

The NPort S8000 Series complies with the UL 508 standard, which covers safety requirements for industrial control equipment. The NPort S8458 model supports high-level, 8/15 kV, ESD protection to prevent damage from static electricity. This model is also equipped with surge protection for power, Ethernet interface, and serial interface to protect against voltage spikes. With regard to the NPort S84551, each serial port is protected by 2 kV isolation protection to guard against harmful currents.

Appearance



Specifications

Input/Output Interface					
Alarm Contact Channels	2, Resistive load: 1 A @ 24 VDC				
Digital Input Channels	2				
Digital Inputs	+13 to +30 V for state 1 -30 to +1 V for state 0 Max. input current: 8 mA				
Ethernet Interface					
10/100BaseT(X) Ports (RJ45 connector)	NPort S8455I/S8455I-T: 5 NPort S8455I-MM-SC/SS-SC Series: 3 NPort S8458-4S-SC-T: 4				
100BaseFX Ports (multi-mode SC connector)	NPort S8455I-MM-SC Series: 2				
100BaseFX Ports (single-mode SC connector)	NPort S8455I-SS-SC Series: 2 NPort S8458-4S-SC-T: 4				
Optical Fiber				100BaseF2	x
			Multi-Mode		Single-Mode
	Fiber Cable Type Typical Distance		OM1	50/125 µm	- G.652
				800 MHz x km	
			4 km	5 km	40 km
	Wavelength	Typical (nm)		1300	1310
	wavelength	TX Range (nm)	12	60 to 1360	1280 to 1340



	100BaseFX			(
				/lulti-Mode	Single-Mode
				50/125 µm	G.652
	Fib	ber Cable Type	OM1	800 MHz x km	
		RX Range (nm)	1	100 to 1600	1100 to 1600
		TX Range (dBm)	-10 to -20		0 to -5
	Optical Power	RX Range (dBm)		-3 to -32	-3 to -34
	Optical Power	Link Budget (dB)		12	29
		Dispersion Penalty (dB)		3	1
	Note: When connecting a single-mode fiber transceiver, we recommen- attenuator to prevent damage caused by excessive optical power. Note: Compute the "typical distance" of a specific fiber transceiver as f budget (dB) > dispersion penalty (dB) + total link loss (dB).				
Magnetic Isolation Protection	1.5 kV (built-in)	1.5 kV (built-in)			
Standards	IEEE 802.1p for C IEEE 802.1Q for V IEEE 802.1w for F IEEE 802.1X for a IEEE 802.3 for 10 IEEE 802.3ad for IEEE 802.3u for 1	IEEE 802.1D-2004 for Spanning Tree Protocol IEEE 802.1p for Class of Service IEEE 802.1Q for VLAN Tagging IEEE 802.1w for Rapid Spanning Tree Protocol IEEE 802.1X for authentication IEEE 802.3 for 10BaseT IEEE 802.3ad for Port Trunk with LACP IEEE 802.3u for 100BaseT(X) and 100BaseFX IEEE 802.3x for flow control			
Switch Properties					
IGMP Groups	256	256			
Max. No. of VLANs	64	64			
Priority Queues	4	4			
VLAN ID Range	VID 1 to 4094	VID 1 to 4094			
Ethernet Software Features					
Configuration Options	Web Console (HT	Web Console (HTTP/HTTPS), Windows Utility, Serial Console, Telnet Console			
Management		BOOTP, Device Search Utility (DSU), DHCP Client, DHCP Option 82, HTTP, IPv4, LLDP, Port Mirror, RMON, SMTP, SNMPv1/v2c/v3, Syslog, TCP/IP, Telnet, Web Console			
Filter	802.1Q, GVRP, IC	802.1Q, GVRP, IGMP v1/v2			
Windows Real COM Drivers		Windows 95/98/ME/NT/2000, Windows XP/2003/Vista/2008/7/8/8.1/10 (x86/x64), Windows 2008 R2/2012/2012 R2 (x64), Windows Embedded CE 5.0/6.0, Windows XP Embedded			
Linux Real TTY Drivers	Kernel version: 2	Kernel version: 2.4.x, 2.6.x, 3.x, 4.x			
Fixed TTY Drivers		SCO UNIX, SCO OpenServer, UnixWare 7, QNX 4.25, QNX 6, Solaris 10, FreeBSD, AIX 5. x, HP-UX 11i, Mac OS X			
Android API	Android 3.1.x and	dlater			
Time Management	SNTP				
МІВ		Bridge MIB, Device Settings MIB, Ethernet-like MIB, MIB-II, P-BRIDGE MIB, Q-BRIDGE MIB, RFC1213, RFC1317, RMON MIB Groups 1, 2, 3, 9, RSTP MIB			MIB, Q-BRIDGE
Redundancy Protocols	RSTP, Turbo Cha	ain, Turbo Ring v1, Turbo R	ing v2		



Security	HTTPS, SSL, SSH
Authentication	Local Account Accessibility RADIUS
Serial Interface	
Connector	DB9 male
No. of Ports	4
Serial Standards	RS-232, RS-422, RS-485
Operation Modes	Disabled, Real COM mode, RFC2217 mode, TCP Client mode, TCP Server mode, UDP mode
Baudrate	50 bps to 921.6 kbps
Data Bits	5, 6, 7, 8
Stop Bits	1, 1.5, 2
Parity	None, Even, Odd, Space, Mark
Flow Control	None, RTS/CTS, XON/XOFF
Isolation	NPort S8455I Series: 2 kV
Surge	NPort S8458-4S-SC-T: 4 kV
RS-485 Data Direction Control	ADDC® (automatic data direction control)
Pull High/Low Resistor for RS-485	1 kilo-ohm, 150 kilo-ohms
Terminator for RS-485	120 ohms
Console Port	RS-232 (TxD, RxD, GND), 8-pin RJ45 (19200, n, 8, 1)
Serial Signals	
RS-232	TxD, RxD, RTS, CTS, DTR, DSR, DCD, GND
RS-422	Tx+, Tx-, Rx+, Rx-, GND
RS-485-4w	Tx+, Tx-, Rx+, Rx-, GND
RS-485-2w	Data+, Data-, GND
DIP Switch Configuration	
Ethernet Interface	Coupler, Master, Reserved, Turbo Ring
Power Parameters	
No. of Power Inputs	2
Power Connector	2 removable 6-contact terminal block(s)
Input Current	NPort S8455I Series: 935 mA @ 12 VDC NPort S8458-4S-SC-T: 940 mA @ 12 VDC
Input Voltage	12 to 48 VDC
Physical Characteristics	
Housing	Metal
Dimensions	NPort S8455I Series: 73.1 x 134 x 125 mm (2.88 x 5.27 x 4.92 in) NPort S8458-4S-SC-T: 93 x 144 x 125 mm (3.66 x 5.64 x 4.92 in)



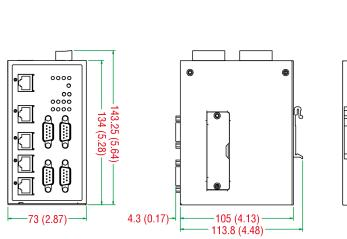
Weight	NPort S8455I Series: 578 g (1.27 lb) NPort S8458-4S-SC-T: 1105 g (2.44 lb)		
Installation	DIN-rail mounting, Wall mounting (with optional kit)		
Environmental Limits			
Operating Temperature	Standard Temp. Models: 0 to 60°C (32 to 140°F) NPort S8455I-T Series: -40 to 75°C (-40 to 167°F) NPort S8458-4S-SC-T: -40 to 85°C (-40 to 185°F)		
Ambient Relative Humidity	5 to 95% (non-condensing)		
Standards and Certifications			
EMC	EN 55032/24		
EMI	CISPR 32, FCC Part 15B Class A		
EMS	NPort S8455I Series: IEC 61000-4-2 ESD: Contact: 6 kV; Air: 8 kV IEC 61000-4-3 RS: 80 MHz to 1 GHz: 10 V/m IEC 61000-4-4 EFT: Signal: 1 kV IEC 61000-4-5 Surge: Power: 1 kV; Signal: 0.25 kV IEC 61000-4-6 CS: 150 kHz to 80 MHz: 10 V/m; Signal: 10 V/m IEC 61000-4-8 NPort S8458 Series: IEC 61000-4-2 ESD: Contact: 8 kV; Air: 15 kV IEC 61000-4-3 RS: 80 MHz to 1 GHz: 10 V/m IEC 61000-4-4 EFT: Power: 4 kV; Signal: 2 kV IEC 61000-4-5 Surge: Power: 4 kV; Signal: 4 kV IEC 61000-4-6 CS: 150 kHz to 80 MHz: 10 V/m; Signal: 10 V/m IEC 61000-4-8		
Environmental Testing	IEC 60068-2-1 IEC 60068-2-3		
Hazardous Locations	NPort S8455I Series: Class I Division 2		
Safety	EN 60950-1, IEC 60950-1, UL 508, UL 60950-1		
Shock	IEC 60068-2-27		
Vibration	IEC 60068-2-6		
MTBF			
Time	NPort S8455I/S8455I-T: 287,354 hrs NPort S8455I-MM-SC/MM-SC-T: 200,951 hrs NPort S8455I-SS-SC/SS-SC-T: 286,993 hrs NPort S8458-4S-SC-T: 163,624 hrs		
Standards	Telcordia (Bellcore) Standard TR/SR		
Warranty			
Warranty Period	5 years		
Details	See www.moxa.com/warranty		
Package Contents			
Device	1 x NPort S8000 Series device server		
Documentation	1 x document and software CD 1 x quick installation guide 1 x warranty card		

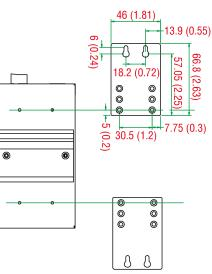


Dimensions

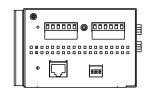
NPort S8455I

Unit: mm (inch)





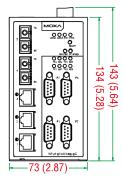
Panel-Mounting Kit

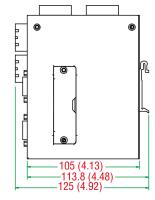


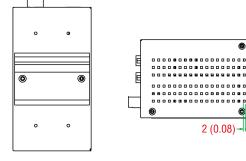
(0.08)

NPort S8455I Fiber

Unit: mm (inch)

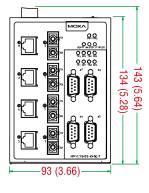


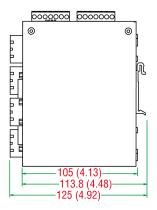


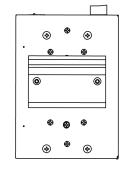


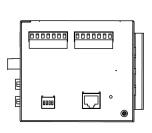
NPort S8458

Unit: mm (inch)











Ordering Information

Model Name	10/100BaseT(X) Ports RJ45 Connector	100BaseFX Ports Multi-Mode SC Connector	100BaseFX Ports Single-Mode SC Connector	Operating Temp.	Input Voltage
NPort S8455I	5	-	-	0 to 60°C	12-48 VDC
NPort S8455I-T	5	-	-	-40 to 75°C	12-48 VDC
NPort S8455I-MM-SC	3	2	-	0 to 60°C	12-48 VDC
NPort S8455I-MM-SC-T	3	2	-	-40 to 75°C	12-48 VDC
NPort S8455I-SS-SC	3	-	2	0 to 60°C	12-48 VDC
NPort S8455I-SS-SC-T	3	-	2	-40 to 75°C	12-48 VDC
NPort S8458-4S-SC-T	4	-	4	-40 to 85°C	12-48 VDC

Accessories (sold separately)

Cables	
CN20070	10-pin RJ45 to DB9 female serial cable, 1.5 m
CBL-F9M9-150	DB9 female to DB9 male serial cable, 1.5 m
CBL-F9M9-20	DB9 female to DB9 male serial cable, 20 cm
Connectors	
ADP-RJ458P-DB9F	DB9 female to RJ45 connector
Mini DB9F-to-TB	DB9 female to terminal block connector
Power Cords	
CBL-PJTB-10	Non-locking barrel plug to bare-wire cable
Power Supplies	
DR-4524	45W/2A DIN-rail 24 VDC power supply with universal 85 to 264 VAC or 120 to 370 VDC input, -10 to 50° C operating temperature
DR-75-24	75W/3.2A DIN-rail 24 VDC power supply with universal 85 to 264 VAC or 120 to 370 VDC input, -10 to 60° C operating temperature
DR-120-24	120W/2.5A DIN-rail 24 VDC power supply with universal 88 to 132 VAC or 176 to 264 VAC input by switch, or 248 to 370 VDC input, -10 to 60°C operating temperature
Wall-Mounting Kits	
WK-46	Wall-mounting kit, 2 plates, 8 screws, 46.5 x 66.8 x 1 mm

© Moxa Inc. All rights reserved. Updated Apr 02, 2019.

This document and any portion thereof may not be reproduced or used in any manner whatsoever without the express written permission of Moxa Inc. Product specifications subject to change without notice. Visit our website for the most up-to-date product information.

